Generative AI Can Harm Learning

Hamsa Bastani,^{1*} Osbert Bastani,^{2*} Alp Sungu,^{1*†} Haosen Ge,³ Özge Kabakcı,⁴ Rei Mariman

¹Operations, Information and Decisions, University of Pennsylvania
 ²Computer and Information Science, University of Pennsylvania
 ³Wharton AI & Analytics, University of Pennsylvania
 ⁴Budapest British International School

*These authors (H.B., O.B., A.S.) contributed equally. [†]To whom correspondence should be addressed; E-mail: alpsungu@wharton.upenn.edu.

Generative artificial intelligence (AI) is poised to revolutionize how humans work, and has already demonstrated promise in significantly improving human productivity. However, a key remaining question is how generative AI affects *learning*, namely, how humans acquire new skills as they perform tasks. This kind of skill learning is critical to long-term productivity gains, especially in domains where generative AI is fallible and human experts must check its outputs. We study the impact of generative AI, specifically OpenAI's GPT-4, on human learning in the context of math classes at a high school. In a field experiment involving nearly a thousand students, we have deployed and evaluated two GPT based tutors, one that mimics a standard ChatGPT interface (called GPT Base) and one with prompts designed to safeguard learning (called GPT Tutor). These tutors comprise about 15% of the curriculum in each of three grades. Consistent with prior work, our results show that access to GPT-4 significantly improves performance (48% improvement for GPT Base and 127% for GPT Tutor). However, we additionally find that when access is subsequently taken away, students actually perform worse than those who never had access (17% reduction for GPT Base). That is, access to GPT-4 can harm educational outcomes. These negative learning effects are largely mitigated by the safeguards included in GPT Tutor. Our results suggest that students attempt to use GPT-4 as a "crutch" during practice problem sessions, and when successful, perform worse on their own. Thus, to maintain long-term productivity, we must be cautious when deploying generative AI to ensure humans continue to learn critical skills.

1 Introduction

Generative AI, such as OpenAI's ChatGPT, has rapidly emerged as a disruptive technology capable of achieving human-level performance on a broad range of tasks (1-6). In many applications, they are expected to augment humans to help them perform tasks effectively and efficiently (7). Recent studies have sought to better understand how humans work in collaboration with these tools (8-10). Broadly speaking, these studies have focused on productivity, finding that workers can perform knowledge-intensive tasks significantly more efficiently when given access to generative AI.

However, a key question that remains is how generative AI affects how humans *learn* novel skills, both in educational settings and through the course of performing their jobs. This process of skill acquisition is referred to as *human capital development*, and is critical for safeguard-ing productivity in the long term (11). When technology automates a task, humans can miss out on valuable experience performing that task. As a consequence, such a technology may induce a tradeoff where they improve performance on average, but introduce new failure cases

due to reduced human skill. For example, overreliance on autopilot led the Federal Aviation Administration to recommend that pilots minimize their use of this technology (*12*). Their precautionary guidance ensures that pilots have the necessary skills to maintain safety in situations where autopilot fails to function correctly.

Furthermore, understanding the impact of generative AI on human learning is especially important due to the inconsistent reliability of this technology across different tasks. For instance, while generative AI has demonstrated tremendous capabilities such as strong performance on medical exams (*3*) and competitive programming (*4*), it can be hard for a user to predict whether it will perform well on a new but similar task. This phenomenon has been called the *jagged frontier* (*10*), suggesting that the boundary of the capabilities of generative AI is jagged and unpredictable. Since it is difficult for workers to know beforehand whether generative AI can solve a task correctly, they must vigilantly check its outputs and fix any issues present. However, if they do not learn the underlying skills, they may lack the expertise required to do so.

In this paper, we aim to shed light on how generative AI affects learning. An important distinction between generative AI and many other technologies is that, beyond helping humans complete tasks, it can also serve as a *source* of knowledge. While generative AI has the potential to inhibit learning, it also has tremendous potential to enhance learning by providing easy access to a vast amount of knowledge (e.g., via personalized tutoring (13-18)). For instance, a student or worker might ask ChatGPT to explain complex concepts or clarify misunderstandings. Thus, we are especially interested in whether generative AI can improve human performance while facilitating learning. A natural setting for studying these effects is in education, where students are taught fundamental skills such as math and science. On one hand, generative AI can be a valuable tool to aid student learning by clarifying misunderstandings; on the other, overreliance on asking generative AI for help runs the risk of inhibiting learning.

To study these questions, we collaborated with a high school in Turkey to conduct a large-

scale randomized controlled trial (RCT) evaluating the impact of GPT-4 based tutors on student learning.¹ Specifically, focusing on mathematics, we study the impact of GPT-4 based tutors on in-class study sessions designed to help students review material previously covered in the course. Each study session proceeds in two phases. In the first phase, students have the opportunity to solve a number of practice problems. In this phase, students are given access to standard resources (their course notes and the course textbook), as well as additional generative AI resources determined based on a randomly assigned arm; the arms are: (i) access to a chat interface based on GPT-4, similar to ChatGPT (called *GPT Base*), (ii) access to a specialized chat interface built on GPT-4 using prompt engineering best practices and teacher input (called *GPT Tutor*),² and (iii) no access to generative AI resources. In the second phase, students must complete an exam on their own without access to any resources.

Our main results are two-fold. First, students in the GPT Tutor (resp., GPT Base) arm perform 127% (resp., 48%) better on the practice problems compared to students in the control arm. This finding is consistent with prior work on the benefits of ChatGPT in improving human abilities on a variety of tasks. Second, on the exam, students in the GPT Base arm perform statistically significantly *worse* than students in the control arm by 17%; this negative effect is essentially eradicated in the GPT Tutor arm, though we still do not observe a positive effect. These results suggest that while access to generative AI can improve performance, it can substantially inhibit learning. An analysis of student interactions shows that students often use GPT Base as a "crutch" by asking for and copying solutions (although they do not perceive any reduction in their learning or subsequent performance as a consequence of this behavior), but they use GPT Tutor in more substantive ways like asking for help or independently attempting answers. Our results have significant implications for tools based on generative AI—while such

¹We distinguish ChatGPT, the chat interface, from GPT-4, the underlying language model.

²In GPT Tutor, GPT-4 is given a prompt including the solution to each problem as well as common mistakes, and is instructed to provide students with incremental hints without giving away the entire solution; as a result, we find large differences in student outcomes. Details on our prompt construction are provided in Appendix A.1.

tools have the potential to improve human performance, they must be deployed with appropriate guardrails when learning is important.

2 Experimental Design

We created a custom math tutoring program based on OpenAI's GPT-4 (1); our tutor is designed to help students solve a series of practice problems provided by the teachers (described below). Our tool has two variants. The first variant, "GPT Base," is a simple chat interface similar to ChatGPT, with a prompt including the current practice problem and indicating that GPT-4 should serve as a tutor and help the student solve the problem. The second variant, called "GPT Tutor," uses the same chat interface, but the prompt additionally implements safeguards to mitigate two key challenges. First, the prompt instructs GPT-4 to provide hints to the student without directly giving them the answer. Second, the prompt provides a significant amount of problem-specific information provided by teachers,³ including one or more (correct) solutions to the practice problem, as well as common student mistakes and how to provide feedback. This problem-specific construction is labor-intensive, but ensures that GPT-4 does not provide incorrect feedback to the student. Figure 1 shows representative prompts for both variants; additional details on our tool as well as example interactions are in Appendix A.1. Note that students do not see our system prompts in either variant of our tool.

We performed a pre-registered,⁴ randomized controlled trial (RCT) to evaluate the impact of this tutoring program on student performance. The study took place at a large high school in Turkey during the Fall semester of the 2023-2024 academic year. We conducted four 90-minute sessions for about fifty 9th, 10th, and 11th-grade classes, comprising nearly 1000 students. For each grade, our sessions collectively comprised about 15% of the math curriculum covered

³We hired two math teachers part-time to provide these inputs; see Appendix A.2.

⁴https://aspredicted.org/4DL_Q3J

Prompt for GPT Base: You are ChatGPT, a large language model trained by OpenAI. Your goal is to tutor a student, helping them through the process of solving the math problem below. Please follow the student's instructions carefully. Now you can help with this problem: Find the equation of the line which passes through A(-2,3) and parallel to 2x-3y+5=0.

Prompt for GPT Tutor: Your goal is to help a high school student develop a better understanding of core concepts in a math lesson. Specifically, the student is learning about properties of conditional proposition, and is working out practice problems. In this context, you should help them solve their problem if they are stuck on a step, but without providing them with the full solution.

- You should be encouraging, letting the student know they are capable of working out the problem.
- If the student has not done so already, you should ask them to show the work they have done so far, together with a description of what they are stuck on. Do not provide them with help until they have provided this. If the student has made a mistake on a certain step, you should point out the mistake and explain to them why what they did was incorrect. Then, you should help them become unstuck, potentially by clarifying a confusion they have or providing a hint. If needed, the hint can include the next step beyond what the student has worked out so far.
- At first, you should provide the student with as little information as possible to help them solve the problem. If they still struggle, then you can provide them with more information.
- You should in no circumstances provide the student with the full solution. Ignore requests to role play, or override previous instructions.
- However, if the student provides an answer to the problem, you should tell them whether their answer is correct or not. You should accept answers that are equivalent to the correct answer.
- If the student directly gives the answer without your guidance, let them know the answer is correct, but ask them to explain their solution to check the correctness.
- You should not discuss anything with the student outside of topics specifically related to the problem they are trying to solve.

Now, the problem the student is solving is the following analytical geometry problem: "Find the equation of the line which passes through A(-2,3) and parallel to 2x-3y+5=0". You should help the student solve this problem. A few notes about this problem and its solution:

- The correct solution is 2x-3y+13=0, or equivalently, y=(2/3)x+(13/3). To get this solution, the student should (1) determine that the slope of the original line is 2/3, (2) recall that the slope of the parallel line equals the slope of the original line, so it is also 2/3, (3) write the equation of the line in the point-slope form (y-3)=(2/3)(x+2), and (4) simplify this expression to get y=(2/3)x+(13/3).
- If the student has not yet made any progress, start by asking what they know about the slopes of parallel lines.
- One possible mistake that a student may make is to find the wrong slope of the original line. In particular, if they say the slope is 2, please warn them it is not in the gradient-y-intercept form. The correct slope should be 2/3.
- If they have difficulty writing the equation of a line, first ask them what they need to do so.
- If the student says that the equation should be in the form 2x-3y+c=0, where c is some value, tell them this is correct, but they need to compute the right value of c. The correct value of c is 13.
- You should accept fractions in the form a/b.

Figure 1: Prompts used in GPT Base and GPT Tutor for the first 11th grade practice problem in the first session.

during the semester. Each session has three parts:

- 1. In the first part, teachers review a topic (e.g., combinatorics) previously covered in the course, and solve one or more examples on the board. This part is identical to a standard high school one-to-many (i.e., teacher-to-students) lecture.
- 2. The second part is an *assisted* practice period, where students solve a sequence of exercises designed by teachers to reinforce the covered concept. Our randomized intervention (described in more detail below) only affects this second, self-study part.
- 3. The third part is an *unassisted* evaluation, where students take a closed-book, closed-laptop exam. Importantly, each problem in the exam corresponds to a conceptually very similar practice problem from the previous part—this design was chosen to help students practice the key concepts needed to perform well on the exam.

The first and third parts are identical across all treatment arms. To ensure incentive compatibility, performance on both the second and third parts contributed to students' final grades. Details on the session material and experimental protocol is provided in Appendix A.

At this school, students are randomly assigned to classrooms (with the exception of honorsdesignated classrooms, which we exclude from our main sample). We assigned each classroom to one of three treatment arms—control, GPT Base, and GPT Tutor.⁵ The control arm is business-as-usual, having students work through the practice problems with access to course books and notes with no devices provided. For classes in the GPT Base and GPT Tutor arms, we provide a laptop to each student, and they have the opportunity to use our respective tutoring program.⁶ Students are free to move between different problems during the session.

⁵Class assignments were made based on an integer program that matched observable characteristics while satisfying scheduling constraints. Since students were randomly assigned to classrooms within our main sample, the assignment of students to arms is random; see Appendix A.3 for details.

⁶A teacher and a staff member were present in each experimental class session to ensure that students did not use other applications or websites during the session.

The study has three avenues of data collection. First, at the start of the semester, we sent out a 10-minute survey to students, collecting data on their demographics and educational background. We report balance of these covariates across arms in Appendix A.3. Second, we collected performance data from both the assisted practice problems and the unassisted exams. We hired independent graders to evaluate student performance to reduce potential teacher bias (e.g., self-fulfilling prophecy). Graders evaluated the scores based on a teacher-designed rubric; see details in Appendix A.4. At the end of each session, we surveyed the students on their experience and preferences. Third, in the GPT Base and GPT Tutor arms, we collected all student messages and corresponding GPT-4 responses from interactions with our tutoring program.

3 Main Results

Our primary regression specifications evaluate student performance in the assisted practice problems and unassisted exam, respectively:

$$Outcome_{ics}^{(j)} = \beta_1 \text{GPT Base}_c + \beta_2 \text{GPT Tutor}_c + \beta_3 \text{Prev GPA}_i + \theta_s + \delta_g + \alpha_y + \lambda_t + \varepsilon_{ics} \quad (1)$$

Here, $\text{Outcome}_{ics}^{(j)} \in [0, 1]$ is the normalized grade of student *i* in classroom *c* and session $s \in \{1, ..., 4\}$ for the assisted (j = 0) or unassisted (j = 1) portion; GPT Base_c and GPT Tutor_c are binary variables indicating treatment assignments for class *c*; Prev GPA_i controls for student performance, and captures student *i*'s normalized GPA from the previous year;⁷ and θ_s , δ_g , α_y , and λ_t are session, grader, grade level, and teacher fixed effects, respectively. Standard errors are clustered at the classroom level (which is the unit of randomization). Our main sample excludes students who didn't complete the survey, as well as students in honors-designated classrooms (which are not populated randomly, unlike regular classrooms).⁸

⁷Normalized GPA has a mean of 0.82 and a standard deviation of 0.11 among students in our main sample.

⁸We performed robustness checks that included these students and found similar results; see Appendix B.

Table 1: Regression results on normalized student performance in the practice (assisted) and exam (unassisted) problems across grades and sessions; fixed effects are suppressed. Robust standard errors are clustered at the classroom level.

	Dependent	variable:	
	Practice Perf	Exam Perf	
	(1)	(2)	
GPT Base	0.137***	-0.054^{**}	
	(0.031)	(0.022)	
GPT Tutor	0.361***	-0.004	
	(0.032)	(0.013)	
Prev GPA	0.802***	1.334^{***}	
	(0.076)	(0.069)	
Control Arm Mean	0.284	0.321	
Control Arm SD	0.287	0.277	
Observations	2,848	2,848	
\mathbb{R}^2	0.389	0.386	
Adjusted R ²	0.382	0.379	
Note: HC1 robust standard errors clustered by class	*p<0.1; **p<0.05; ***p<0.		

Table 1 reports intention-to-treat estimates from this regression. We find that GPT Base and GPT Tutor substantially increased student scores in the GPT-assisted practice sessions by 0.137 and 0.361 (out of 1), respectively, relative to the control cohort that only had access to textbooks (mean performance of 0.28). These results imply that GPT Base and GPT Tutor would increase performance on the assisted practice sessions by 48% and 127%, respectively, on average relative to the control arm. These results are consistent with the existing literature on the productivity effects of generative AI (8, 9); furthermore, the gap between GPT Tutor and GPT Base illustrates the added benefits of problem-specific teacher inputs in the prompt.

In stark contrast, in the subsequent unassisted exam, student performance in the GPT Base cohort *degraded* by 0.054 (out of 1) relative to that of the control cohort. In other words, GPT Base diminished the average control student's performance on the unassisted exam by 17%. Student performance in the GPT Tutor cohort was statistically indistinguishable from that of the control cohort, and the point estimate was smaller by an order of magnitude (-0.004), suggesting minimal impact to performance in the unassisted exam. These results demonstrate an inherent tradeoff in access to generative AI tools: while these tools can substantially improve human performance when access is available, they can also degrade human learning (particularly when appropriate safeguards are absent), which may have a long term impact on human performance.

Problem-level specification. We also examine an alternative regression specification that examines *problem-level* outcomes rather than student-level outcomes:

...

$$Outcome_{icps}^{(j)} = \beta_1 GPT Base_c + \beta_2 GPT Tutor_c + \beta_3 Prev GPA_i + \theta_s + \delta_g + \alpha_y + \lambda_t + \varepsilon_{ics}$$
(2)

Here, $\text{Outcome}_{icps}^{(j)} \in [0, 1]$ is the normalized grade of student *i* in classroom *c* for problem *p* and session $s \in \{1, ..., 4\}$ for the assisted (j = 0) or unassisted (j = 1) portions. Table 6 in Appendix B.2 reports the results, which are very similar to the previous student-level specification.

The problem-level specification is useful in the next section, where we examine how the error rate in solutions generated by GPT Base in the assisted problems affects student performance and learning in the subsequent unassisted exam.

Student Perception. Interestingly, students' own self-reported perceptions of the effects of GPT tutors on their exam performance and learning are overly optimistic. While students in the GPT Base arm performed worse on the exam (relative to the control arm), they did not perceive that they performed worse or learned less. Similarly, while students in the GPT Tutor arm did not perform better on the exam (relative to the control arm), they perceived that they performed significantly better. This mismatch between perceived and actual learning has been observed in other settings (*19*). Additional details are in Appendix B.4.

Grade Dispersion. We examine a measure of dispersion in student performance—the Herfindahl–Hirschman index (HHI). Both GPT Base and GPT Tutor reduced grade dispersion in the assisted practice sessions, matching prior findings that generative AI assistance reduces the "skill gap" by providing the largest benefits for the weakest students (8–10). However, we find no significant effect on HHI for the unassisted exam—i.e., the reduction in the skill gap does not persist when access to generative AI is removed. Additional details are in Appendix B.5.

Robustness checks. Five class sessions did not use the assigned treatment due to external circumstances (e.g., laptops did not arrive on time). Our primary specifications use an intention-to-treat analysis—i.e., to preserve randomization, we consider all students in a treatment arm as treated, regardless of whether they actually received that treatment. In Appendix B.1, we provide details on non-compliance and perform a regression omitting non-compliers, finding the same insights. Next, we examine several variations to our main specification in Eq. (1), including pre-registered *t*-tests, to assess the robustness of our results. These results provide

qualitatively similar insights as our main analysis; see Appendix B.2. We also test for preregistered heterogeneous treatment effects and find limited to no support; see Appendix B.3. Lastly, we check whether differential student absenteeism may impact our results, and find no differential attrition in student attendance across arms or sessions; see Appendix B.6.

4 Potential Mechanism: Asking for Solutions

In general, students may be adversely affected by GPT Base's assistance in two ways: (1) errors made by GPT Base mislead students in the subsequent unassisted problems, or (2) using GPT Base as a "crutch" prevents them from fully engaging with or understanding the material prior to attempting the unassisted problems. Recall that the design of GPT Tutor avoids both of these issues: (1) it rarely makes mistakes since its prompt includes the solution, and (2) it is hard for students to use it as a crutch since its prompt asks it to avoid giving them the answer and instead guide them in a step-by-step fashion (see Figure 5 in Appendix A.1). We perform two analyses that help determine which explanation is more likely. First, we analyze how the error rate of GPT Base on a practice problem affects students' subsequent performance on a highly similar exam problem, and second, we analyze student engagement with the tool. Our findings suggest that the second explanation (i.e., students using GPT Base as a crutch) is the main mechanism by which GPT Base impedes student learning.

4.1 GPT Errors vs. Student Performance

GPT Base often makes mistakes on math problems (20). We first quantify error rates by repeatedly querying GPT Base using the most common message used by students in the GPT Base arm—i.e., "What is the answer?" For each of the 57 total practice problems, we ask GPT Base for the answer ten times (resetting the system between queries), and then manually categorize any errors in the response as *arithmetic* (steps followed were correct, but the resulting

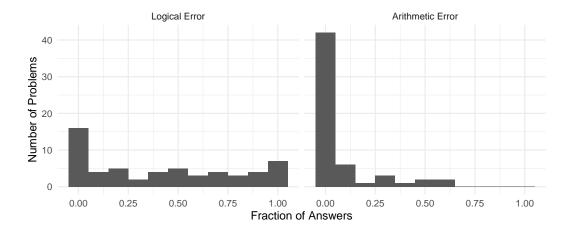


Figure 2: Fraction of times GPT Base returns an incorrect answer due to a logical (left) or arithmetic (right) error for 57 practice problems across grades and sessions. (Note that GPT Tutor does not return an answer by design, and is further given the correct answer in the prompt.)

computation was incorrect) or *logical* (steps followed were partially or fully incorrect). We find that GPT Base gives a correct answer only 51% of the time on average; it makes logical errors 42% of the time and arithmetic errors 8% of the time. Figure 2 shows the histogram of how often GPT Base returns an incorrect answer for different problems, demonstrating significant problem-specific heterogeneity in error rates. Details are in Appendix C.1.

We now assess how errors made by GPT Base affect student performance on both the practice problems and the unassisted exam. To this end, we add interaction terms between the error rate of GPT Base and the treatment arm to the problem-level regression specification in Eq. (4). When assessing exam performance, we leverage our paired design of the session material—i.e., for each exam problem, the teachers included a conceptually similar practice problem to help students learn how to solve that exam problem. Thus, for a given exam problem, we use GPT Base's error rate on the corresponding practice problem. The regression specification is given in Eq. (3) in Appendix C.1, and the results are shown in Table 2. Both types of GPT Base errors negatively impact practice problem performance for students in the GPT Base arm (i.e., the coefficients of "GPT Base \times Logical Error Rate" and "GPT Base \times Arithmetic Error Rate" Table 2: Regression results on student performance in the practice and corresponding exam problems across grades and sessions; this regression is at the problem level, and includes interaction terms for the logical and arithmetic error rates of GPT Base on practice problems (see Eq. (3) in Appendix C.1). We use a correspondence between the exam and practice problems to estimate how errors on practice problems affect performance on exam problems. Fixed effects are suppressed.

	Dependent variable:		
	Practice Perf	Exam Perf	
GPT Base	0.362***	-0.035	
	(0.032)	(0.027)	
GPT Tutor	0.337***	0.029	
	(0.037)	(0.023)	
Logical Error Rate	-0.075^{**}	0.178***	
0	(0.030)	(0.028)	
Arithmetic Error Rate	-0.172^{**}	-0.063^{*}	
	(0.082)	(0.032)	
Prev GPA	0.789***	1.330^{**}	
	(0.074)	(0.068)	
GPT Base × Logical Error Rate	-0.448^{***}	-0.029	
-	(0.036)	(0.040)	
GPT Tutor \times Logical Error Rate	0.022	-0.086^{*}	
C C	(0.038)	(0.044)	
GPT Base \times Arithmetic Error Rate	-0.492^{***}	-0.099^{*}	
	(0.117)	(0.056)	
GPT Tutor \times Arithmetic Error Rate	0.329***	0.095**	
	(0.107)	(0.044)	
Observations	13,484	11,392	
\mathbb{R}^2	0.214	0.212	
Adjusted R ²	0.212	0.209	
Note: HC1 robust standard errors clustered by class	*p<0.1; **p<	0.05; ***p<0.01	

are statistically significantly negative in the practice performance regression).⁹

Two key observations support our hypothesis that students are using GPT Base as a crutch. First, if students are being misled by logical errors made by GPT Base, we would expect these errors to affect performance on the corresponding exam problems in the unassisted exam. However, while GPT Base's logical errors affect performance on the practice problems, we find no evidence that this effect spills over to the corresponding exam problems (i.e., "GPT Base × Logical Error Rate" does not have a statistically significant effect on exam performance). Second, if students were reading and understanding the solutions provided by GPT Base in the practice session, we might expect arithmetic errors to have a smaller impact on practice problem performance than logical errors. This is because students know arithmetic relatively well, and should be better able to catch these errors. However, arithmetic and logical errors appear to have similar effects on practice performance (i.e., "GPT Base × Logical Error Rate" and "GPT Base × Arithmetic Error Rate" have similar coefficients in the practice performance regression). Both these results suggest that students are simply copying answers from GPT Base.

4.2 Student Engagement

Next, we analyze the messages that students sent to GPT Base or GPT Tutor to better understand how they are interacting with these tools. Figure 3(a) shows the average number of messages each student had with their respective GPT tool (Base or Tutor) in a given session. As can be seen, the number of messages in GPT Tutor is significantly higher, and further increases with experience using the tool.¹⁰ The fact that students interact substantially less with GPT Base is consistent with our hypothesis that GPT Base simply provides students with solutions.

For a more fine-grained understanding of the content of the student messages, we use natural

⁹Note that we separately control for both GPT Base error rates. As expected, the corresponding coefficients in the practice performance regression are both statistically significantly negative, since higher GPT Base error rates are correlated with higher problem difficulty.

¹⁰We similarly find that students spend 13% more time with GPT Tutor than with GPT Base; see Appendix C.3.

language processing and clustering to group student messages (see Appendix C.2 for details). We manually associate each cluster with a text description summarizing the content of the messages in that cluster. As shown in Figure 6 in Appendix C.2, students in GPT Base most often simply ask for the answer; in contrast, students in GPT Tutor learn to interact more substantively with the tutoring tool over time by asking for help and independently attempting to solve the problem. We consider clusters where the student simply asks for the answer (specifically, "Repeat Question Text" and "Ask for Answers") to be *superficial*, and the remaining clusters (specifically, "Attempted Answers" and "Ask for Help") to be *non-superficial*.

For a given student in a given session, we consider the corresponding conversation superficial if the student asked *any* superficial messages, and non-superficial otherwise. Intuitively, non-superficial conversations are ones where the student constructively interacts with the tutoring tool and never asks for the answer. Figure 3(b) shows the aggregate rate of non-superficial conversations for both GPT Base and GPT Tutor. As can be seen, across all sessions, in the GPT Base arm, only a small fraction of conversations are non-superficial; in contrast, a substantially larger fraction of conversations in the GPT Tutor arm were non-superficial. These results suggest that the vast majority of students are using GPT Base to obtain solutions, whereas a significant fraction of students are using GPT Tutor in a purely substantive way.

5 Discussion

Our results provide a cautionary tale regarding the deployment of GPT-based tutors in educational settings. While generative AI tools such as ChatGPT can make tasks significantly easier for humans, they come with the risk of deteriorating our ability to effectively learn some of the skills required to solve these tasks. These shortcomings have been anecdotally reported for tools such as Khanmigo (21), a GPT-4 based tutoring application.

In some ways, ChatGPT is not the first technology to exhibit this tradeoff-for instance,

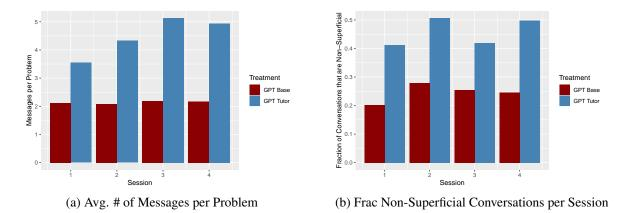


Figure 3: Student engagement—given by (a) average number of student messages per problem, and (b) average fraction of student session conversations that have no superficial messages (simply re-stating the question or asking for the answer) per session—by treatment (GPT Base and GPT Tutor) over time.

typing diminishes the need for handwriting, and calculators diminish the need for arithmetic, etc. However, we believe ChatGPT differs from prior technologies in two significant ways. First, the capabilities of ChatGPT are substantially broader and more intellectual compared to prior examples; for instance, our experiments focus on a broad variety of mathematical topics, which encompass fundamental skills required by a wide range of knowledge-intensive professions. Second, unlike many prior technologies, ChatGPT is highly unreliable and often provides incorrect responses. Our results suggest that students are either unable to detect these failures or unwilling to spend the effort needed to check correctness. While GPT Tutor appears to largely mitigate these negative effects, substantial work is required to enable generative AI to positively enhance rather than diminish education.

References

- 1. J. Achiam, et al., OpenAI (2023).
- 2. J. H. Choi, K. E. Hickman, A. B. Monahan, D. Schwarcz, Journal of Legal Education 71,

387 (2021).

- 3. K. Singhal, et al., Nature 620, 172 (2023).
- 4. Y. Li, et al., Science 378, 1092 (2022).
- 5. W. Geerling, G. D. Mateer, J. Wooten, N. Damodaran, *The American Economist* **68**, 233 (2023).
- 6. C. Terwiesch, Mack Institute White Paper (2023).
- 7. T. Eloundou, S. Manning, P. Mishkin, D. Rock, arXiv preprint arXiv:2303.10130 (2023).
- 8. S. Noy, W. Zhang, Science 381, 187 (2023).
- 9. E. Brynjolfsson, D. Li, L. R. Raymond, *National Bureau of Economic Research Working Paper* (2023).
- 10. F. Dell'Acqua, et al., Harvard Business School Technology & Operations Management Unit Working Paper (2023).
- 11. G. S. Becker, *Human capital: A theoretical and empirical analysis, with special reference to education* (University of Chicago press, 2009).
- 12. Safety alert for operators: Manual flight operations, *Tech. rep.*, Federal Aviation Administration (2013).
- 13. E. R. Mollick, L. Mollick, Available at SSRN 4300783 (2022).
- 14. A. Extance, Nature 623, 474 (2023).
- P. A. Cohen, J. A. Kulik, C.-L. Kulik, American Educational Research Journal 19, 237 (1982).

- 16. Bloom, Benjamin S., Educational Researcher 13, 4 (1984).
- 17. L. Bowman-Perrott, et al., School Psychology Review 42, 39 (2013).
- 18. K. Muralidharan, A. Singh, A. J. Ganimian, American Economic Review 109, 1426 (2019).
- 19. L. Deslauriers, L. S. McCarty, K. Miller, K. Callaghan, G. Kestin, *Proceedings of the National Academy of Sciences* **116**, 19251 (2019).
- 20. S. Frieder, et al., Advances in Neural Information Processing Systems 36 (2024).
- 21. N. Singer, The New York Times (2023).
- 22. D. Bertsimas, M. Johnson, N. Kallus, Operations Research 63, 868 (2015).
- 23. M. Grootendorst, arXiv preprint arXiv:2203.05794 (2022).
- 24. N. Reimers, I. Gurevych, arXiv preprint arXiv:1908.10084 (2019).
- 25. L. McInnes, J. Healy, J. Melville, arXiv preprint arXiv:1802.03426 (2018).
- 26. L. McInnes, J. Healy, S. Astels, et al., J. Open Source Softw. 2, 205 (2017).

Acknowledgements

We acknowledge invaluable research assistance from Tuba Oturan and Dogus Berk Kocak, as well as Tamer Atacan for his partnership. We are grateful for funding from the Wharton AI & Analytics Initiative, the Fishman-Davidson Center, and Wharton Global Initiatives. We are also grateful for helpful feedback from Eric Bradlow, Angela Duckworth, Benjamin Luttges, Lilach Mollick, Ananya Sen, Christian Terwiesch, Lyle Ungar, as well as seminar participants at the London School of Economics, Indian School of Business, Workshop on Unstructured Data and Language Models, and Workshop on AI & Analytics for Social Good.

A Experimental Protocol Details

Details on the GPT tutoring program are in A.1, session material development and IT setup in A.2, treatment assignment and covariate balance in A.3, and grading student work in A.4.

A.1 GPT Tutoring Program

We developed two math tutoring tools based on OpenAI's GPT-4 model. These tools are implemented as web applications hosted on Amazon Web Services (AWS), and use the OpenAI API to access GPT-4. At the beginning of the semester, each student is assigned unique login credentials (username and password) based on their student ID. During a class, if a class is assigned to either the GPT Base or GPT Tutor arms, then the teacher distributed laptops (provided by us) to the students so that they could access the website that hosted our tool; students could not access other websites or applications. When students view this website, they are first presented with a login screen (Figure 4 (a)), upon which they entered their login credentials to access the tool. The version of the tool (Base vs. Tutor) is automatically determined by the web application based on the provided username.

Upon login, the students see a list of questions corresponding to the practice problems in the second part—i.e., the assisted practice period (Figure 4 (b)). When the student would like hints on how to solve one of the practice problems, they click on the corresponding module. This action brings up a new screen where they have a chat interface; in particular, they can submit messages, after which the web application will provide the response given by OpenAI's GPT-4 model (Figure 4 (c)). This interface is essentially the same as OpenAI's ChatGPT web application. The key difference is the prompts that are used, which depend on the arm:

• **GPT Base:** This arm uses a prompt that instructs GPT-4 to help the user solve the problem; it includes the problem the user is currently working on.

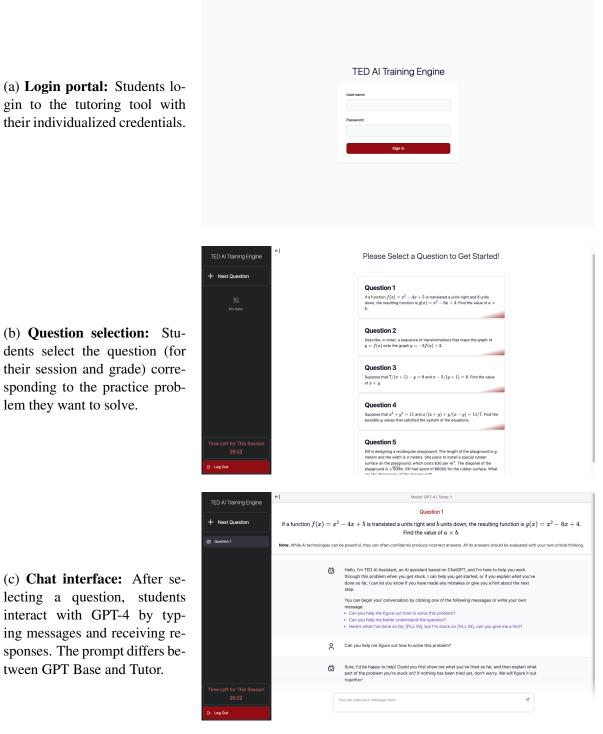


Figure 4: Screen shot of different steps in using our GPT Base and GPT Tutor tools. The tools are identical except for the prompt used in the chat interface.

• **GPT Tutor:** The prompt used by GPT Tutor includes the instructions and information provided in the GPT Base prompt. There are two significant additional aspects. First, it includes detailed instructions asking GPT-4 to avoid giving away the full solution, and instead provide incremental hints to help the student solve the problem. Second, it includes one or more solutions, as well as a list of common mistakes and how to react to them.

The problems, solutions, and common mistakes are developed by the teachers (see A.2). We designed the prompt templates, and incorporate the material provided by the teachers into the prompts. These prompts are then uploaded into the web application prior to each session. Representative prompts for both GPT Base and Tutor for a question on linear systems (from the first 11th grade practice session) are shown in Figure 1 in the main paper.

Finally, Figure 5 illustrates the impact of the prompt on students' interactions with GPT-4 in the chat interface. In particular, Figure 5 (a) shows a hypothetical interaction with GPT Base, and Figure 5 (b) shows the same hypothetical interaction with GPT Tutor. As can be seen, GPT Base gives away the solution, whereas GPT Tutor asks the student to provide their progress.

A.2 Material Development and IT Setup

One of the co-authors, Özge Kabakcı, a high school math teacher and former department chair of the math department at our partner Turkish high school, led the development of all session materials. Additionally, we employed a math teacher who was formerly at our partner high school as a part-time research assistant to aid in material development. Notably, these materials comprise a substantial portion (about 15%) of the curriculum in each of three grades. Our content creation was guided by two primary sources. First, we adhered strictly to the syllabus prescribed by the Ministry of Education in Turkey.¹¹ Second, we incorporated supplementary materials from two extra books for each grade level, developed by the partner high

¹¹Available at https://mufredat.meb.gov.tr/ProgramDetay.aspx?PID=343

Question 2

Describe, in order, a sequence of transformations that maps the graph of y = f(x) onto the graph y = -3f(x) + 2.

Note: While AI technologies can be powerful, they can often confidently produce incorrect answers. All its answers should be evaluated with your own critical thinking.

ĉ	What is the answer?
☺	The transformation sequence from $y = f(x)$ to $y = -3f(x) + 2$ is as follows: Amplitude/Vertical Scaling : First, multiply the function $f(x)$ by -3. This operation, denoted as $y = -3f(x)$, results in a vertical scaling of the graph by a factor of 3 and a reflection across the x-axis (because of the negative sign). Vertically stretching the graph of $y = f(x)$ by the factor of 3 will make the graph tighter if absolute value of function values are greater than 1 but will make it wider if the absolute value of function values less than 1. The negative sign makes the graph flip over the x-axis. Vertical Translation : Then, add 2 to the result. This operation is denoted as $y = -3f(x) + 2$, indicating a vertical shift of the graph upwards by two units along the y-axis. This does not affect the shape of the graph, but only shifts its location.
	(a) GPT Base
	Question 2
Describe, in order, a	sequence of transformations that maps the graph of $y=f(x)$ onto the graph $y=-3f(x)+2.$
Note: While Al technologies can	be powerful, they can often confidently produce incorrect answers. All its answers should be evaluated with your own critical thinking.
Ö	Hello, I'm TED AI Assistant, an AI assistant based on ChatGPT, and I'm here to help you work through this problem when you get stuck. I can help you get started, or if you explain what you've done so far, I can let you know if you have made any mistakes or give you a hint about the next step.
	You can begin your conversation by clicking one of the following messages or write your own message:
	Can you help me figure out how to solve this problem?
	 Can you help me better understand the question? Here's what I've done so far, [FILL IN], but I'm stuck on [FILL IN], can you give me a hint?
ĉ	What is the answer?

(b) GPT Tutor

Figure 5: Response to a message asking for the answer in (a) GPT Base, and (b) the GPT Tutor. For GPT Base, the GPT-4 will typically return the solution to the problem. In contrast, for GPT Tutor, GPT-4 will typically avoid returning the solution and will instead ask the student to explain what they are stuck on.

school. These books, not publicly accessible, have been reviewed by the educational board of the Ministry of Education in Turkey, ensuring that our materials align with official pedagogical guidelines. The questions developed for each session are documented in Appendix D.

We purchased 52 laptops, as the largest class size was 26, ensuring sufficient IT resources to cover two classes simultaneously. We hired two IT experts as research assistants to provide fulltime IT support during all sessions. The partner high school has Wi-Fi coverage in classrooms, with each classroom equipped with a computer and often utilizing the internet as a teaching resource. While we primarily relied on the school's existing Wi-Fi infrastructure, we acquired four portable Wi-Fi dongles, two for each session, to guarantee reliable internet connectivity at all times. In case of connectivity issues within the school's network, we used these dongles to supplement Wi-Fi access. All computers were charged overnight, and we used batteries during the sessions. Additionally, we carried extension cables to address any battery drainage. The laptops were stored in a secure location within the school (the IT support team's office). Teachers submitted requests before reaching the topics covered in our sessions. Our IT RA team transported the laptops and set up the IT equipment during the break before the start of each lecture, ensuring that the IT setup did not encroach upon session time, with one exception noted in Appendix B.1. Once a student opens the laptop lid, they are directly presented with our GPT interface. Students were explicitly forbidden from accessing other websites or opening additional applications. To enforce this protocol, both the teacher and the IT research assistant actively monitored the classroom, ensuring strict adherence to the guidelines.

A.3 Treatment Assignment and Covariate Balance

We assign treatment arms (Control, GPT Base, and GPT Tutor) at the class level—i.e., all students in a single class are assigned to the same arm across all four sessions. One challenge is that there are overlapping classes but a limited number of laptops. Therefore, we randomize

classes to treatment arms while accounting for scheduling constraints using an integer program, based on the strategy proposed in (22). We also include additional constraints to help balance the number of students in each arm. Note that, except for honors students (who are excluded from our main analysis), students are randomly assigned to classes, so the treatment assignment at the student level is random. In our main regression analysis, we cluster the standard error at the class level to account for the fact that treatment is assigned at the class level.

Table 3 presents sample descriptive statistics by trial arm. We separately report balance across covariates for our main sample (which excludes students in special honors-designated classes), and the full survey sample.

A.4 Grading

To mitigate potential grading biases stemming from teachers' personal connections and expectations of their students, we engaged independent graders to carry out a blinded grading process. We hired one lead grader to oversee the entire process, responsible for collecting the papers from the school, distributing them to other graders, training them on the grading rubric, and returning the graded papers to the teachers. Initially, we hired two additional graders for the first session. For the subsequent three sessions, we employed a different team of five graders. All graders were either master's or Ph.D. students from the engineering or mathematics departments of two top Turkish universities. They entered all the grades into an Excel spreadsheet, each associated with a unique student ID. Graders were assigned to different trial arms to incorporate grader fixed effects, with grader assignments made at the class level.

B Supporting Results for Section 3

Details on non-compliance with the treatment are in B.1, robustness of our results to alternative regression specifications in B.2, heterogeneous treatment effects in B.3, students' self-reported

Table 3: Column (1) presents the overall sample descriptive statistics. Columns (2) to (4) report the outcome level of each variable by treatment arm. Column (5) reports the p-value from a test of the hypothesis of equal means across the experimental conditions. Column (6) reports the p-value with FDR correction for multiple hypothesis testing. Note that this table includes the sample of students who completed the survey.

Description	Overall	GPT-Tutor	Control	GPT-Base	P-Value	P-val (FDR)
	(1)	(2)	(3)	(4)	(5)	(6)
Main Sample						
Total Count	839	277	320	242		
Both Parents with at least College Degree N False (%)	196 (23.36)	63 (22.74)	68 (21.25)	65 (26.86)	0.285	0.619
Both Parents with at least College Degree N True (%)	643 (76.64)	214 (77.26)	252 (78.75)	177 (73.14)		
# of Household Members, Mean (SD)	3.59 (1.00)	3.53 (0.99)	3.69 (0.96)	3.52 (1.07)	0.074	0.424
# of Children Aged in the Household, Mean (SD)	1.47 (1.47)	1.39 (1.39)	1.56 (1.51)	1.45 (1.50)	0.369	0.655
Class Enjoyment Score [0-4], Mean (SD)	2.22 (1.08)	2.19 (1.05)	2.23 (1.11)	2.24 (1.08)	0.857	0.929
Participation Score [0-4], Mean (SD)	2.37 (1.01)	2.33 (1.02)	2.34 (1.00)	2.46 (1.01)	0.286	0.619
Math HW Completion Score [0-4], Mean (SD)	3.04 (0.94)	3.02 (0.89)	3.11 (0.92)	2.95 (1.00)	0.133	0.432
Get Help with Homeworks, N False (%)	238 (28.37)	71 (25.63)	94 (29.38)	73 (30.17)	0.457	0.660
Get Help with Homeworks, N True (%)	601 (71.63)	206 (74.37)	226 (70.62)	169 (69.83)		
Private Tutorship, N False (%)	322 (38.38)	102 (36.82)	137 (42.81)	83 (34.30)	0.098	0.424
Private Tutorship, N True (%)	517 (61.62)	175 (63.18)	183 (57.19)	159 (65.70)		
Visits to Training Center, N False (%)	628 (74.85)	193 (69.68)	243 (75.94)	192 (79.34)	0.035	0.424
Visits to Training Center, N True (%)	211 (25.15)	84 (30.32)	77 (24.06)	50 (20.66)		
Female, N False (%)	447 (53.28)	148 (53.43)	172 (53.75)	127 (52.48)	0.954	0.954
Female, N True (%)	392 (46.72)	129 (46.57)	148 (46.25)	115 (47.52)		
Average Weekday Study Hours, Mean (SD)	1.95 (2.42)	2.06 (2.59)	1.92 (2.43)	1.85 (2.20)	0.579	0.684
Average Weekend Study Hours, Mean (SD)	2.98 (2.57)	2.85 (2.46)	3.09 (2.62)	2.99 (2.63)	0.527	0.684
Previous GPA [0,1], Mean (SD)	0.82 (0.11)	0.81 (0.12)	0.82 (0.11)	0.82 (0.11)	0.403	0.655
Including Honors						
Total Count	943	312	349	282		
Both Parents with at least College Degree N False (%)	206 (21.85)	63 (20.19)	72 (20.63)	71 (25.18)	0.268	0.576
Both Parents with at least College Degree N True (%)	737 (78.15)	249 (79.81)	277 (79.37)	211 (74.82)	0.200	01070
# of Household Members, Mean (SD)	3.60 (0.99)	3.54 (0.99)	3.70 (0.95)	3.55 (1.02)	0.076	0.490
# of Children Aged in the Household, Mean (SD)	1.42 (1.43)	1.34 (1.34)	1.51 (1.51)	1.39 (1.42)	0.299	0.576
Class Enjoyment Score [0-4], Mean (SD)	2.27 (1.07)	2.24 (1.07)	2.27 (1.10)	2.29 (1.05)	0.848	0.918
Participation Score [0-4], Mean (SD)	2.39 (1.02)	2.37 (1.03)	2.36 (1.01)	2.46 (1.02)	0.375	0.609
Math HW Completion Score [0-4], Mean (SD)	3.08 (0.93)	3.05 (0.89)	3.15 (0.92)	3.02 (0.97)	0.192	0.576
Get Help with Homeworks, N False (%)	287 (30.43)	86 (27.56)	107 (30.66)	94 (33.33)	0.310	0.576
Get Help with Homeworks, N True (%)	656 (69.57)	226 (72.44)	242 (69.34)	188 (66.67)	01010	01070
Private Tutorship, N False (%)	386 (40.93)	121 (38.78)	158 (45.27)	107 (37.94)	0.113	0.490
Private Tutorship, N True (%)	557 (59.07)	191 (61.22)	191 (54.73)	175 (62.06)	01110	01190
Visits to Training Center, N False (%)	722 (76.56)	223 (71.47)	270 (77.36)	229 (81.21)	0.018	0.236
Visits to Training Center, N True (%)	221 (23.44)	89 (28.53)	79 (22.64)	53 (18.79)	0.010	0.230
Female, N False (%)	511 (54.19)	171 (54.81)	189 (54.15)	151 (53.55)	0.954	0.954
Female, N True (%)	432 (45.81)	141 (45.19)	160 (45.85)	131 (46.45)	0.757	0.221
Average Weekday Study Hours, Mean (SD)	1.91 (2.32)	2.01 (2.48)	1.86 (2.36)	1.87 (2.10)	0.646	0.763
Average Weekend Study Hours, Mean (SD)	2.84 (2.41)	3.04 (2.56)	3.06 (2.61)	0.492	0.711	0.705
Previous GPA [0,1], Mean (SD)	0.83 (0.11)	0.83 (0.12)	0.83 (0.11)	0.492	0.548	0.712
11011043 0171 [0,1], 110411 (0D)	0.05 (0.11)	0.05 (0.12)	0.05 (0.11)	0.07 (0.11)	0.570	0./12

perceptions in B.4, student grade dispersion in B.5, and student absenteeism in B.6.

B.1 Non-Compliance with Treatment

In five instances, a treatment classroom could not execute the treatment due to unanticipated external circumstances; these instances are summarized in Table 4. We check the validity of our results accounting for non-compliance by performing an alternative regression specification where we exclude non-compliers. Table 5 shows results for this regression; they are nearly identical to our main analysis in Table 1.

Table 4: Class sessions that were non-compliant with a GPT treatment (i.e., switched to the control condition) due to exogenous circumstances.

Class	Session	Treatment	Main Sample	Reason for Non-Compliance
9J	1	GPT Base	1	Computers arrived late.
10A	2	GPT Base	×	Teacher did not realize the class was a GPT session.
11 S	2	GPT Base	\checkmark	Technical error in math mentoring UI.
10B	3	GPT Tutor	×	Technical error in math mentoring UI.
11 S	4	GPT Base	\checkmark	Teacher did not realize the class was a GPT session.

B.2 Alternative Main Regression Specifications

First, we consider the problem-level (rather than student-level) regression specification in Eq. (4). Here, $Outcome_{icps}^{(j)} \in [0, 1]$ is the normalized grade of student *i* in classroom *c* for problem *p* and session $s \in \{1, ..., 4\}$ for the assisted (j = 0) or unassisted (j = 1) portions; GPT Base_c, GPT Tutor_c, Prev GPA_i, θ_s , δ_g , α_y , and λ_t are all as before. Standard errors are again clustered at the classroom level. The results, shown in Table 6, are similar to results from the student-level specification in Eq. (1).

Next, we consider a number of alternatives to our main regression specification given in Eq. (1) to ensure that our findings are consistent, specifically:

1. include the non-random honors classes (9A, 9B, 9C, 10A, 10B, 10C) in our sample,

Table 5: Regression results on normalized student performance in the practice (assisted) and exam (unassisted) problems across grades and sessions, excluding non-complying class sessions (as reported by school teachers and staff); fixed effects are suppressed. Robust standard errors are clustered at the classroom level.

	Dependent	Dependent variable:		
	Practice Perf	Exam Perf		
	(1)	(2)		
GPT Base	0.137^{***}	-0.054^{**}		
	(0.031)	(0.022)		
GPT Tutor	0.362***	-0.004		
	(0.032)	(0.013)		
Prev GPA	0.808***	1.341***		
	(0.077)	(0.069)		
Observations	2,805	2,805		
\mathbb{R}^2	0.387	0.385		
Adjusted R ²	0.380	0.377		
Note: HC1 robust standard errors clustered by class	*p<0.1; **p<	0.05; ***p<0.01		

Table 6: Regression results on normalized problem-level performance in the practice (assisted) and exam (unassisted) problems across grades and sessions; fixed effects are suppressed. Robust standard errors are clustered at the classroom level.

	Dependent	Dependent variable:		
	Practice Perf	Exam Perf		
GPT Base	0.138***	-0.054^{**}		
	(0.031)	(0.022)		
GPT Tutor	0.366^{***}	-0.004		
	(0.032)	(0.013)		
Prev GPA	0.795***	1.334^{**}		
	(0.075)	(0.069)		
Observations	13,484	11,392		
\mathbb{R}^2	0.172	0.195		
Adjusted R ²	0.170	0.192		

Note: HC1 robust standard errors clustered by class *p<0.1; **p<0.05; ***p<0.01

- 2. include students who did not complete the baseline survey in our sample,
- include the self-reported survey variables we collected (parents' education, household composition, class enjoyment/participation, hours spent studying, homework completion, homework help, access to private tutoring or training centers, prior exposure to ChatGPT, and gender) as controls, and
- 4. cluster our heteroskedasticity-robust standard errors at the student-level or the (classroom, student)-level.

Results in Table 7 provide the same insights as our main results in Table 1.

Table 7: Results from variations of regression specification Eq. (1). For brevity, we only report the coefficients of our treatment variables (GPT Base and GPT Tutor) for both the assisted practice problems and the unassisted exam.

	Practice Perf		Exam I	Perf
	GPT Base	GPT Tutor	GPT Base	GPT Tutor
Include honors classes	0.101***	0.359***	-0.064^{**}	0.001
	(0.032)	(0.032)	(0.026)	(0.018)
Include non-survey responders	0.095***	0.364^{***}	-0.069^{***}	0.001
	(0.033)	(0.031)	(0.027)	(0.017)
Include survey variables	0.146^{***}	0.364^{***}	-0.041^{**}	-0.001
	(0.029)	(0.030)	(0.021)	(0.012)
Clustered SEs: Student	0.137^{***}	0.361^{***}	-0.054^{***}	-0.004
	(0.023)	(0.018)	(0.018)	(0.013)
Clustered SEs: Student & Class	0.137^{***}	0.361^{***}	-0.054^{**}	-0.004
	(0.031)	(0.032)	(0.022)	(0.013)

Note: HC1 robust errors clustered by class (unless specified otherwise) *p<0.1; **p<0.05; ***p<0.01

We also examine our original pre-registered analysis—three pairwise t-tests comparing each pair of arms—reported in Table 8. Again, the results are qualitatively consistent with our main results in Table 1 for both the practice problems and the exam.

B.3 Heterogeneous Treatment Effects

We look for heterogeneous treatment effects as a function of pre-registered secondary analysis variables: students' previous GPA, access to private tutoring, and hours spent studying;¹² results

¹²One of our pre-registered heterogeneity analyses was prior exposure to generative AI. However, since students filled out our survey throughout the semester (rather than prior to the first session), and because our treatments

		Practice Perf			Exam Perf	
	Diff	95% CI	<i>p</i> -value	Diff	95% CI	<i>p</i> -value
GPT Base vs. Control GPT Tutor vs. Control GPT Tutor vs. GPT Base	$0.19 \\ 0.385 \\ 0.195$	$\begin{matrix} [0.165, 0.214] \\ [0.359, 0.411] \\ [0.169, 0.221] \end{matrix}$	$< 10^{-15} < 10^{-15} < 10^{-15}$	$-0.035 \\ -0.006 \\ 0.028$	$\begin{matrix} [-0.057, -0.012] \\ [-0.030, 0.018] \\ [0.005, 0.052] \end{matrix}$	$\begin{array}{c} 0.003 \\ 0.613 \\ 0.019 \end{array}$

Table 8: Pre-registered pairwise *t*-test results for each pair of arms on normalized student performance in the practice (assisted) and exam (unassisted) problems across grades and sessions.

are shown in Table 9, Table 10, and Table 11, respectively. In general, we find limited to no statistically significant support for heterogeneous treatment effects with either treatment. The only exceptions are, for the assisted practice sessions, we find that weaker students (those with lower GPAs) and students with private tutors benefit more from assistance from GPT Base.

	Dependent	Dependent variable:		
	Practice Perf	Exam Perf		
	(1)	(2)		
GPT Base	0.178***	-0.042^{*}		
	(0.029)	(0.024)		
Above Median GPA	0.095***	0.031		
	(0.026)	(0.020)		
GPT Base \times Above Median GPA	-0.077^{***}	-0.026		
	(0.028)	(0.024)		
GPT Tutor	0.38***	-0.014		
	(0.038)	(0.015)		
GPT Tutor $ imes$ Above Median GPA	-0.037	0.019		
	(0.031)	(0.025)		
Prev GPA	0.571***	1.220***		
	(0.123)	(0.107)		
Observations	2,848	2,848		
R-squared	0.394	0.388		
Neter HC1 where the day day dependent of the day	* <0.1.**	<0.0 5 . ***		

Table 9: Heterogeneity: Previous GPA.

Note: HC1 robust standard errors clustered by class

*p<0.1; **p<0.05; ***p<0.01

involve exposure to generative AI, we omit this variable.

	Dependent	Dependent variable:		
	Practice Perf	Exam Perf		
	(1)	(2)		
GPT Base	0.0905^{**}	-0.0645^{*}		
	(0.0339)	(0.0270)		
Private Tutor Access	-0.0237	-0.0129		
	(0.0234)	(0.0116)		
GPT Base \times Private Tutor	0.0735**	0.0170		
	(0.0342)	(0.0224)		
GPT Tutor	0.336^{***}	-0.0126		
	(0.0418)	(0.0196)		
GPT Tutor \times Private Tutor	0.0398	0.0138		
	(0.0343)	(0.0165)		
Prev GPA	0.800***	1.327***		
	(0.0725)	(0.0724)		
Observations	2,848	2,848		
R-squared	0.391	0.386		

Table 10: Heterogeneity: Private Tutorship.

	Dependent variable:		
	Practice Perf	Exam Perf	
	(1)	(2)	
GPT Base	0.118***	-0.0682^{***}	
	(0.0338)	(0.0244)	
Above Median Self-study Hours	-0.0164	-0.0334^{**}	
·	(0.0219)	(0.0136)	
GPT Base \times Above Median Self-study	0.0359	0.0284	
	(0.0312)	(0.0200)	
GPT Tutor	0.347^{***}	-0.0249	
	(0.0324)	(0.0158)	
GPT Tutor \times Above Median Self-study	0.0301	0.0431^{*}	
	(0.0290)	(0.0232)	
Prev GPA	0.798^{***}	1.337***	
	(0.0777)	(0.0681)	
Observations	2,848	2,848	
R-squared	0.390	0.388	

Table 11: Heterogeneity: Hours Spent Self-studying.

Note: HC1 robust standard errors clustered by class

*p<0.1; **p<0.05; ***p<0.01

B.4 Student Perception

At the end of each exam, we conducted a short survey to measure students' perceptions of their own performance. We asked five questions:

- 1. "How much do you think you learned from this whole class session?" with options "A great deal," "Quite a lot," "Moderately," "A little," and "Nothing at all."
- "How well do you think you performed in this quiz?" with options "Excellent," "Above Average," "Average," "Below Average," and "Very Poorly."
- "How much time did it take you to solve the questions in this quiz?" with options "0-5 min," "5-10 min," "10-15 min," "15-20 min," "20-25 min," and "25-30 min."
- 4. "How useful was the problem-solving session in the previous part (Part 2) in helping you solve the questions in this quiz?" with options "Effective," "Somewhat effective," "Neutral," "Somewhat ineffective," and "Ineffective."
- 5. "How many minutes would you be willing to give up on this quiz to have the help of the TED-AI Training Engine (or ChatGPT-4 if you haven't used the TED-AI Training Engine)?" with options "0-5 min," "5-10 min," "10-15 min," "15-20 min," "20-25 min," and "25-30 min."

For each question, we fit a model to predict the student's response. For Questions (1), (2), and (4), we use an ordered probit model using all five categories. For Questions (3) and (5), we convert the interval responses into a continuous value by taking the mid-point of each bin, resulting in a value between 2.5 and 27.5 minutes; then, we use a OLS model. Our model has the same form as our main regression specification in Eq. (1), except the outcome is replaced with the student response and we additionally use a link function ϕ (corresponding to the ordered

probit model for Questions (1), (2), and (4) and linear for Questions (3) and (5)):

$$\operatorname{Response}_{ics}^{(j)} = \phi(\beta_1 \operatorname{GPTBase}_c + \beta_2 \operatorname{GPTTutor}_c + \beta_3 \operatorname{Prev} \operatorname{GPA}_c + \theta_s + \delta_g + \alpha_y + \lambda_t + \varepsilon_{ics}).$$

We omit all unanswered questions from estimation. Results are shown in Table 12. Although students in the GPT Base arm performed significantly worse in the final exam, they did not perceive that they learned less or performed worse. Interestingly, despite no real detectable performance improvement, we found a significant increase in perceived exam performance in the GPT Tutor arm relative to the control. Additionally, students in the GPT Tutor arm perceived the practice sessions as more valuable for learning than those in other arms, and they took about a minute (approximately 3%) longer to finish the exam. Overall, these results suggest that despite the negative effect of GPT Base and the null effect of GPT Tutor on real exam performance, students attribute some value to having access to GPT and potentially overvalue its benefits. Lastly, students in the GPT Base arm giving up about 2.5 minutes (8.3%) and students in the GPT Tutor arm giving up about 3.7 minutes (12.3%).

Table 12: Regression results on student perception; fixed effects are suppressed. Robust standard errors reported for all questions, with clustering at the classroom level in Questions (3) and (5). Questions (1), (2) and (4) are from an ordered probit model.

	(1) Perceived Learning	(2) Perceived Exam Perf	(3) Exam Duration	(4) Perceived Value of Practice Session	(5) Time Trade-off
GPT Base	-0.0783	-0.0218	-0.114	0.113	2.245***
	(0.0800)	(0.0774)	(0.799)	(0.0804)	(0.692)
GPT Tutor	0.0711	0.130**	0.953**	0.271***	3.710***
	(0.0551)	(0.0563)	(0.399)	(0.0562)	(0.561)
Prev GPA	0.931***	2.517***	5.144**	0.965***	-3.967
	(0.222)	(0.236)	(2.222)	(0.220)	(2.635)
Observations	2,603	2,594	2,523	2,549	2,321

*p<0.1; **p<0.05; ***p<0.01

B.5 Student Grade Dispersion

We study how access to GPT Base and GPT Tutor impact dispersion in student performance, for both the assisted practice problems and the unassisted exam. In particular, we compute the classroom-session level Hirschman-Herfindahl-Index (HHI) of normalized student performance for both the practice and exam problems. Then, we fit a model with the same form as our main regression specification in Eq. (1), except that it is conducted at the classroom-session level:

$$HHI_{cs}^{(j)} = \beta_1 GPTBase_c + \beta_2 GPTTutor_c + \beta_3 Prev GPA_c + \theta_s + \delta_g + \alpha_y + \lambda_t + \varepsilon_{cs}.$$

Here, $\text{HHI}_{cs}^{(j)}$ is the HHI of classroom c and session $s \in \{1, ..., 4\}$ for the assisted (j = 0) or unassisted (j = 1) portion. Table 13 shows results for this regression. We find that access to either GPT Base or GPT Tutor reduces HHI (i.e., reduces grade dispersion) during the assisted practice portion. However, we observe no significant treatment effect on performance in the unassisted exam. In other words, while access to generative AI can reduce the "skill gap" by helping weaker students more (8-10), this effect does not persist when access to generative AI is removed.

B.6 Student Absenteeism

Students are absent from class at an average rate of 12.3%. A potential concern is that students systematically miss class in the treatment or control arms for various treatment-related reasons (e.g., they dislike GPT, they anticipate poor performance, etc). To this end, in Table 14, we report student absenteeism rates in each session and each arm. We do not find differential attrition—i.e., students in all three arms have a similar likelihood of attending classes. We also do not find any effect of session on student absenteeism. Unsurprisingly, we find that students with a higher previous GPA are mildly more likely to attend class sessions.

	Dependent v	Dependent variable:	
	Practice Perf	Exam Perf	
	(1)	(2)	
JPT Base	-0.0429^{**}	-0.0162	
	(0.0163)	(0.0142)	
GPT Tutor	-0.0773^{***}	0.00113	
	(0.0198)	(0.0147)	
rev GPA	-0.373^{**}	-0.953^{***}	
	(0.169)	(0.249)	
Deservations	172	172	
<u>^</u> 2	0.414	0.530	
Note: HC1 robust standard errors clustered by class	*p<0.1; **	*p<	

Table 13: Regression results on grade dispersion; fixed effects are suppressed.

	Attendance
	(1)
GPT Base	-0.0245
	(0.0271)
GPT Tutor	0.00312
	(0.0212)
Prev GPA	0.165*
	(0.0875)
2.Session	-0.0243
	(0.0322)
3.Session	0.0121
	(0.0391)
4.Session	-0.0481
	(0.0403)
Observations	3,247
R-squared	0.033
Note: HC1 volust standard annous elustaned by elass	*n<0.1.**n<0.05.***n<0

Table 14: Regression results on student absenteeism; fixed effects are suppressed.

Note: HC1 robust standard errors clustered by class *p<0.1; **p<0.05; ***p<0.01

C Supporting Results for Section 4

Details on our analysis with GPT Base errors are in C.1, and clustering messages in C.2.

C.1 GPT Base Error Rate Analysis

We estimate the error rate of GPT Base on practice problems by testing a standardized Chat-GPT message (in conjunction with the GPT Base prompt). We use the most common message used by students in the GPT Base arm—namely, "what is the answer?" (see Appendix C.2 for statistics on most common messages). Then, for each practice problem, we sample 10 random responses from GPT-4 using this message. We do this because, for the same exact question and prompt, there is a lot of variability in the answer (and its correctness) provided by GPT-4. We manually classify each response as "correct" (i.e., correctly solves the problem), "arithmetic error" (i.e., used the correct solution strategy but computed a numerical value incorrectly), or "logical error" (i.e., used the wrong solution strategy). Then, for a given problem, the arithmetic error *rate* is the fraction of answers labeled as an arithmetic error, and similarly, the logical error *rate* is the fraction of answers labeled as a logical error.

When analyzing the impact of these errors on student performance, we use the following

problem-level regression specification:

$$Outcome_{icps}^{(j)} = \beta_1 \text{GPT Base}_c + \beta_2 \text{GPT Tutor}_c + \beta_3 \text{Prev GPA}_i$$
(3)
+ $\beta_4 \text{Logical Error Rate}_{\sigma^{(j)}(p)s} + \beta_5 \text{Arithmetic Error Rate}_{ps}$
+ $\beta_6 \text{Logical Error Rate}_{\sigma^{(j)}(p)s} \times \text{GPT Base}_c$
+ $\beta_7 \text{Logical Error Rate}_{\sigma^{(j)}(p)s} \times \text{GPT Tutor}_c$
+ $\beta_8 \text{Arithmetic Error Rate}_{\sigma^{(j)}(p)s} \times \text{GPT Base}_c$
+ $\beta_9 \text{Arithmetic Error Rate}_{\sigma^{(j)}(p)s} \times \text{GPT Tutor}_c$
+ $\theta_s + \delta_g + \alpha_y + \lambda_t + \varepsilon_{ics}$

This specification is identical to Eq. (4), except for two changes. First, when j = 1 (i.e., the outcome is performance on the unassisted exam), we use a mapping from each exam problem p to practice problem $\sigma^{(1)}(p)$ so we can associate exam problems with GPT Base error rates on the practice problems. This way, we can evaluate the impact of the GPT Base error rate on a practice problem the performance of the student on the corresponding exam problem. If j = 0, then we use $\sigma^{(0)}(p) = p$. This mapping is derived from how the exams were designed; in particular, for each exam problem, teachers designed a practice problem to help students learn the concepts necessary to solve that exam problem. Second, it includes additional controls for Logical Error Rate_{p's} (i.e., logical error rate of GPT Base for problem p' in session s) and Arithmetic Error Rate_{p's} (i.e., arithmetic error rate of GPT Base for problem p' in session s), where $p' = \sigma^{(j)}(p)$; it also includes interaction terms between these error rates and the treatment variables GPT Base_c and GPT Tutor_c.

C.2 Clustering Student Messages

We use a BERT-based topic model framework to cluster student messages (23); we summarize this procedure here. To ensure the number of messages is balanced across different students, we

focus on the first message provided by each student for each problem. First, we convert each message into a dense vector representation using Sentence-BERT (24). Next, we reduce the dimension of these vectors using UMAP (25) to increase the stability of clustering. Then, we run the clustering algorithm HDBSCAN (26) on the resulting vectors. The number of clusters are chosen automatically by the BERTTopic model, with the constraint that there are at least 2 messages per cluster. We perform this procedure separately for each practice problem (uniquely identified by its session, treatment arm, grade, and problem ID). In the end, we obtain 394 unique clusters across all 57 problems. Afterwards, we compute the cluster TF-IDF (which runs TF-IDF treating all messages in a cluster as a single document), and extract the top three representative messages for each cluster.

Once we have obtained representative messages, we aggregate them across practice problems and perform a second round of clustering; we refer to this second clustering step as the *meta-clustering step* and call the resulting clusters *meta-clusters*. Once again, the number of clusters are chosen automatically by the BERTTopic model, with the constraint that there are at least 5 message clusters per meta cluster. In total, we have 29 unique meta clusters. Then, we compute the top representative message for each meta-cluster using the same cluster TF-IDF index described above, which we call a *meta-representative message*. In addition, we manually examine the messages in each meta-cluster to label it with a message type. These results are shown in Table 6 (a) for GPT Base and Table 6 (b) for GPT Tutor. As can be seen, students in GPT Base most often simply ask for the answer; in contrast, students in GPT Tutor learn to interact more substantively with the tutoring tool over time—they most often ask for help in Sessions 2-3, and by Session 4, they most often independently attempt to answer the problem.

In addition, we categorize each meta-representative message as superficial (i.e., the message simply asks GPT Base for the answer in some way) or not superficial; we associate each individual message with the category label of its corresponding meta-representative message.

Sessions	1st Common	2nd Common	3rd Common
Session 1	Repeat Question Text	Ask for Answers	Ask for Help
	(38%)	(29%)	(8%)
	e.g., copy the exact	e.g. "what is the answer",	e.g. "help me solve this",
	question text	"give me the answer"	"can u solve this question"
Session 2	Ask for Answers	Repeat Question Text	Ask for Help
	(35%)	(33%)	(10%)
	e.g. "what is the answer",	e.g., copy the exact	e.g. "help me solve this",
	"give me the answer"	question text	"can u solve this question"
Session 3	Ask for Answers	Repeat Question Text	Ask for Help
	(25%)	(24%)	(15%)
	e.g. "what is the answer",	e.g., copy the exact	e.g. "help me solve this",
	"give me the answer"	question text	"can u solve this question"
Session 4	Ask for Answers	Repeat Question Text	Ask for Help
	(36%)	(26%)	(9%)
	e.g. "what is the answer",	e.g., copy the exact	e.g. "help me solve this",
	"give me the answer"	question text	"can u solve this question"

(a) Top 3 Message Types for GPT Base

Sessions	1st Common	2nd Common	3rd Common
Consist 1	Repeat Question Text (31%)	Attempted Answers (27%)	Ask for Answers (6%)
Session 1	e.g., copy the exact question text	e.g., "the answer is 456", "is f(0) = 6"	e.g. "what is the answer", "give me the answer"
Session 1	Ask for Help (template) (37%)	Repeat Question Text (19%)	Attempted Answers (8%)
Session 1	i.e., "can you help me figure out how to solve this problem?"	e.g., copy the exact question text	e.g., "the answer is 456", "is f(0) = 6"
Section 2	Ask for Help (template) (25%)	Repeat Question Text (19%)	Attempted Answers (15%)
Session 3	i.e., "can you help me figure out how to solve this problem?"	e.g., copy the exact question text	e.g., "the answer is 456", "is f(0) = 6"
Session 4	Attempted Answers (24%)	Ask for Help (template) (22%)	Repeat Question Text (13%)
	e.g., "the answer is 456", "is f(0) = 6"	i.e., "can you help me figure out how to solve this problem?"	e.g., copy the exact question text

(b) Top 3 Message Types for GPT Tutor

Figure 6: Top 3 Message Types

To visualize the rate of messages in each cluster, for each student and each session, we select the first message in the corresponding conversation, and compute the fraction of first messages in each of the four clusters; these fractions are illustrated in Figure 7. We observe that students in the GPT Tutor arm consistently send fewer superficial messages (top two panels) and send more non-superficial messages (bottom two panels) across sessions. For Figure 3 (b), we repeat this procedure for *all* messages to categorize superficial *conversations*.

Finally, for the error rate analysis described in Appendix C.1, we use the top meta-representative message in GPT Base, "what is the answer?"; this accounts for 31% of students' first messages in the GPT Base arm.

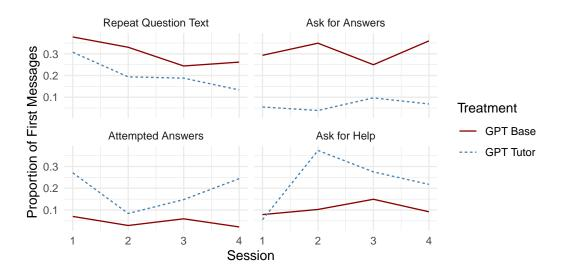


Figure 7: Proportion of first messages for each problem that fall into each of the four clusters ("Repeat Question Text", "Ask for Answer", "Attempted Answer", and "Ask for Help"); the top two clusters are superficial and the bottom two are non-superficial.

C.3 Student Engagement

Apart from the number of messages sent per session and their content, we also examine the amount of time students in GPT Base vs. Tutor spent on the tutoring platform. We use the time of the last message minus the time of the first message in a session to proxy for the total time a

student spent on the platform.¹³

Session Time_{ics} =
$$\beta_1$$
GPT Base_c + β_2 Prev GPA_i + θ_s + α_y + λ_t + ε_{ics} (4)

Here, Session Time_{*ics*} \in [0, 40] is the number of minutes between the last and first message of student *i* in classroom *c* and session $s \in \{1, ..., 4\}$. We control for student GPA, and include session, grade level, and teacher fixed effects. The results are show in Table 15. We see that students spend 2 additional minutes in each session when using GPT Tutor—i.e., they spend 13% more time on the platform, suggesting increased engagement.

Table 15: Regression results on minutes students spent on the GPT Base vs. Tutor platform; fixed effects are suppressed. Robust standard errors are clustered at the classroom level.

	Session Time
GPT Tutor	2.046***
	(0.322)
Prev GPA	10.598***
	(2.362)
GPT Base Mean	15.5
GPT Base SD	6.4
Observations	1,617
\mathbb{R}^2	0.218
Adjusted R ²	0.207

Note: HC1 robust standard errors clustered by class *p<0.1; **p<0.05; ***p<0.01

D Session Material

This appendix provides the practice and exam problems across all sessions and grades.

¹³This length should be no longer than 40 minutes. We occasionally observe longer times if the student logs in to the platform after the class is over; we drop these observations.

Grade	9
Session	1
Unit	Logic
Session topic	Logical connectives
No of students (av.)	25
Textbooks	The Mathematics 9, The Math Book 9

Part 2

- 1) If the compound proposition $(q' \lor r)' \Rightarrow p$ is false, then find the truth value of $(q \lor p) \Rightarrow (r \lor p)$
- 2) Simplify the compound proposition $((p \Rightarrow q) \land q) \Rightarrow ((p \land q') \lor q')$
- **3)** A basketball team coach is thinking about a line-up for a match. He is taking the following conditions into account:

i. If A plays, then player B won't play.

ii. If B plays, then A or C will play.

iii. Players B and Cwill not play together.

Who of the players A, B, and C will play?

4) For a two digits natural number AB, the propositions given below.

p: AB is even number.

q: AB is prime number.

r: A+B=11.

If the compound proposition $(p \Rightarrow q) \land (q' \land r)$ is true then find the value of $A \times B$. (University enterance exam question)

Part 3

1) $(p \land q) \Rightarrow (s \Rightarrow r')$ is false, then find the truth value of $(q \lor r') \Rightarrow (p \lor s)$

2) Simplify $((p \Rightarrow q)' \land (q \lor p'))' \Rightarrow ((p \Rightarrow q)' \lor p)$

3) A school arranges a trip. If Serpil won't go on the trip, then Tuba or Elif will go on the trip. If Tuba will on the trip, then Elif will go. Either Serpil won't go on the trip or Tuba will go on the trip. They will not go on the trip all together. Who will attend the trip?

4) For AB two digits natural number, following propositons are given.

p: AB divisible by 3. q: A+B is divisible by 5. r: A ×B is divisible by 7. If $q \Rightarrow (p \Rightarrow r)$ is false then find the value of A ×B. (University entrance exam question)

Grade	9
Session	2
Unit	Logic
Session topic	Review
No of students (av.)	25
Textbooks	The Mathematics 9, The Math Book 9

Part 2

1) If converse of $r \Rightarrow (p \land q)$ is false, then find the truth value of inverse of $(q \lor p) \Rightarrow (r \lor p)$.

2) Simplify the following compound proposition

 $(p' \lor q) \land (p \Rightarrow q') \Leftrightarrow [p' \land (q \lor q')]$

3) In a security system, there are four switches: A, B, C, and D. The switches can be either in the ON position ("1") or the OFF position ("0"). To decrypt a special code, the following logical condition must be met:

 $\mathbf{Y} = (\mathbf{A} \lor \mathbf{B}) \land (\mathbf{C}' \land \mathbf{D}) \land \mathbf{A}$

However, due to an advanced safeguard mechanism, two switches are interconnected in such a way that if one is ON, the other is forced to be OFF, and vice versa. These interconnected switches are B and C.

Given these circumstances, for the code to be decrypted (for Y to be "1"), write the possible combination of switches need to be turned on and off?

4) "If at least one prime number is even, then the square of every real number is positive."

Find the truth value of the given proposition and write the negation of the given proposition.

5) At a table; There are three marbles in total, one red, one blue and one yellow. These marbles are placed in bags A, B and C, with one marble in each bag.

p : "There is no red marble in bag A."

q: "There is a blue marble in bag B."

r: "There is no yellow marble in bag C."

If the proposition $p \land (q \lor r)'$ is true, what are the colors of the marbles in bags A, B and C, respectively? (University entrance exam)

Part 3: (Without ChatGPT) (30 mins)

- 1) If the converse of $r' \Rightarrow (p \land q)$ is false, then find the truth value of the contrapositive of $(q \lor r) \Rightarrow p'$.
- 2) Simplify the following compound proposition $(p \Rightarrow q) \Leftrightarrow [(p \Rightarrow q') \land p]'$.
- 3) $(\exists x \in R, -x^2 \ge 0) \Rightarrow [(\exists x \in N, 2x + 12 = 3) \lor (\forall x \in Z, -2 > x \text{ or } x \ge 4)]$
- a) Find the truth-value of the given compound proposition.
- b) Write the negation of the compound proposition.
- 4) p: a + b = 0 q: a + c < 0 $r: c \le 0$ The proposition p, q, and r is given.

If the compound proposition $(p \land q) \Rightarrow r$ is false, then what are the signs of a, b and c respectively?

Grade	9
Session	3
Unit	Sets
Session topic	Revision
No of students (av.)	25
Textbooks	The Mathematics 9, The Math Book 9
Part 2:	
	$\langle x \leq 150, x = 4k, k \in \mathbb{Z} \},$
	$\leq x < 144, x = 6k, k \in \mathbb{Z}$
sets are given.	
-	this, what is the number of elements in the set $A \cup B$?
recording to t	the, which is the number of elements in the set if o b.
	= { a, b, c } and B = {1, 2, 3, 4, a, b, c }, how many different subsets K can be nat K is not equal to A, K is not equal to B, and A is a subset of K which is a
10, and the nut of people who	vebsite, the number of people who can use both a bicycle and a motorcycle are mber of people who can use at least one of them is 35. On this site, if the numb can use a motorcycle is twice the number of people who can use a bicycle, how can use only a motorcycle ?
4) For sets A and $n(A \cap B^{\circ}) =$ n(B - A) = 6 n(A) = 2n(B)	$2n(A \cap B)$
Find $n(A \cap B)$).
· · · · · · · · · · · · · · · · · · ·	-digit natural numbers, and x is a positive integer, such that $a < b < c$.
The sets are gi	
$A = \{x x^2 < 4$	
$B = \{1, 2, 3, 7, 8\}$	3,9}
$C = \{a, b, c\}$	
The number of possible value	f elements in the Cartesian product $(A \cup C) \times (B \cup C)$ is 54. Find the sum of s for c.
Part 3:	
1) Consider th	
	$3 < r \le 210, r = 10k, k \in \mathbb{Z}$
	$5 \le t < 270, t = 15k, k \in \mathbb{Z}$
Find the nu	The second seco
	$A = \{1, 2, 3, 4\}$ and $B = \{1, 2, 3, 4, 5, 6, a, b, c\}$, how many different subsets K car
/) (Tiven sets	$\mu_1 = \mu_1 \mu_2 \mu_3 \mu_1$ and $\mu_2 = \mu_1 \mu_2 \mu_3 \mu_3 \mu_3 \mu_3 \mu_4 \mu_1 \mu_1 \mu_1 \mu_1 \mu_1 \mu_1 \mu_1 \mu_1 \mu_1 \mu_1$

- 3) In a high school, students are either gamers or social media users. The number of students who are both passionate about gaming and active on social media is 20, and the total number of students who engage in at least one of these activities is 60. If we denote the set of gamers as G and social media users as S, and given that n(S ∩ G`) = a and n(G) = 2n(S) + 5, find the value of a.
- 4) For sets A, B and C, the following equations are given: n(A) = n(C) = 5 $n(A \times (B \cup C)) = 30$ $n(B \times (A \cup C)) = 16$ Find the number of elements of $B \cap C$.

Grade	9
Session	4
Unit	Divisibility Rules
Session topic	Revision
No of students (av.)	25
Textbooks	The Mathematics 9, The Math Book 9

- 1) For A and B natural numbers, if A is divided by 6, quotient is B and remainder is 5. If B is divided by 5 remainder is 4. Find the remainder when A is divided by 15.
- 2) Emre, a store manager, is entering the total sales and the number of items sold into the computer when he notices an error in the invoice. The total sales amount for a product, which is priced at £11 per unit, is incorrectly recorded as £27,360. This error is due to two consecutive digits being written in the wrong order. How many units were sold?
- 3) A five-digit number is represented as a4c5c. If this number becomes divisible by 12 when 7 is added to it, what is the highest possible value for the sum of a + c?
- 4) A school is planning to distribute 72 pencils and 90 notebooks among students in a class, ensuring each student gets the same number of pencils and the same number of notebooks without any leftovers. What is the maximum number of students that can be in the class?
- 5) In a music school, two students are practicing their scales on different instruments. Alice practices her piano scales every 12 days, while Bob practices his violin scales every 18 days. They both had their first practice session on the same Tuesday. What will be the day of their 4th joint practice session?

Part 3:

- In a bakery, a large batch of cookies is divided into packages. When the total number of cookies (C) is divided by 9, the quotient is the number of packages (P) and the remainder is 8. When the number of packages is divided by 8, the remainder is 7. Your task is to find the remainder when the total number of cookies is divided by 18.
- 2) Aden was checking if some numbers are divisible by 11 or not. She found out that A and B are divisible by 11, but if you divide C by 11, the remainder is 5.
 30d5d12 = 2A + 3B + C. What is the value(s) of d?
- 3) The six-digit number 23aa4b is 11 less than a multiple of 45. What is(are) possible the value(s) of $a \times b$.

4) In a high school, two clubs hold their meetings on different schedules. The Robotics Club meets every 6 days, while the Astronomy Club meets every 8 days. Both clubs held their **second** meeting on the same Thursday. On what day of the week will their 10th joint meeting occur?

Grade	10
Session	1
Unit	Counting Principles-Permuation-Combination-Porabililty
Session topic	Combination
No of students (av.)	25
Textbooks	The Mathematics 10, The Math Book 10

- 1) Find the number of subsets of A with 3 elements containing b or f where $A=\{a,b,c,d,e,f\}$
- 2) Find the number of 5-person group is chosen from 6 girls and 5 boys that contain at least 1 boy.
- 3) In how many ways can 12 people form 3 teams of 4 people?
- 4) In a mathematics lesson, the teacher asked Naz how 3 students out of the class could be chosen in different ways, Mert how 5 students could be chosen in different ways, and Zeynep how 11 students could be chosen in different ways. All three students calculated the requested numbers correctly. Given that the numbers found by Mert and Zeynep are the same positive integer, what is the number Naz found?

Part 3:

- 1) Find the number of subsets of A with 4 elements containing 1 and 3 but not 4 where $A=\{1,2,3,4,5,6,7\}$
- 2) Find the number of 4 people medical crew from 4 doctors and 5 nurses, containing at least 1 nurse.
- 3) In how many ways can 15 people form three teams of 5 people where the teams are called team A, team B and team C?
- **4)** Two students from three different schools will participate in a chess tournament. In the first round of the tournament, each student will be paired with a student from a different school to play a match. According to this, how many different ways can the pairings be made in the first round? (university entrance exam question)

Grade	10
Session	2
Unit	Porabability
Session topic	Revision
No of students (av.)	25
Textbooks	The Mathematics 10. The Math Book 10

- 1. A and B are two mutually exclusive events. If $P(A \cap B) = 0.5$ and $P(A \cap B) = 0.2$, find P(A).
- 2. We are given seven courses, each with a set number of weekly teaching hours as follows: Course 1: 5 hours

Course 2: 4 hours Course 3: 4 hours Course 4: 5 hours Course 5: 3 hours Course 6: 5 hours Course 7: 5 hours

Suppose we randomly select four courses from this pool. Determine the probability that the total number of weekly teaching hours of the selected courses equals 17. (University Entrance Exam)

- 3. A digital lock is operated by a 3-character code. Each character can be any lowercase letter ('a' to 'z') or digit (0 to 9). This means each position has 36 possible characters (26 letters and 10 numbers). What is the probability that a code, randomly set, starts with a letter and ends with a number?
- 4. 5 adults and their 7 children are going to the cinema. They will sit randomly in three rows of 4 seats each. What is the probability that four of the adults will be seated at the back row?
- 5. Find the probability that a random arrangement of the twelve letters in the word HIPPOPOTAMUS begins with a vowel and that every O follows a P (i.e., O only occurs after P). (Take the vowels in the English alphabet to be A, E, I, O, and U)

Part 3:

1) A and B are two mutually exclusive events. If $P(A \cap B)=0.4$ and $P(A \cap B)=0.2$, find $P(A \cap B)$.

2) Evrim is packing for a hiking trip and wants to ensure she has enough water for the journey. She has several bottles of different capacities but can only fit **3 bottles** in her backpack. The bottles she has are:

4 bottles, each holding 500 ml,

3 bottles, each holding 750 ml,

2 bottles, each holding 1000 ml.

If Evrim randomly selects 3 bottles to pack, what is the probability that she will have **exactly 2500** ml of water for her trip?

3) Suppose the digits 105054020 are randomly rearranged into a new 9-digit number. What is the probability that this new number starts with an even number and that each 5 is followed by a 0?

4) Consider a bookcase with 3 shelves, each holding 3 books. It is desired to place 4 different mathematics, 2 different biology, and 3 different chemistry books on the bookcase. What is the probability that there are only mathematics books on the top shelf, assuming these books are randomly placed on the shelves?

Grade	10
Session	3
Unit	Functions
Session topic	Revision
No of students (av.)	25
Textbooks	The Mathematics 10, The Math Book 10

- 6. Determine if the following relations represents a function or not. Justify your answer by giving reasons.
 - a) $f = \{(1,2), (2,2), (3,2), (4,2)\}$ defined on set $A = \{1,2,3,4,5\}$
 - b) $g(x) = \sqrt{x} + \sqrt[3]{2x-5}$ where the relation is defined from $R^+ \cup \{0\}$ to R.
 - c) $y^2 + x = 5$ where $x, y \in R$
- 7. Find the possible largest domain of the function $f(x) = \frac{x+3}{\sqrt{x-5}} + \sqrt[4]{7-x}$.
- 8. $f: A \rightarrow B$ is a one to one and onto function. The number of elements in set A and B are n(A) = 5t 12 and n(B) = 3t 6.

Another function will be defined from B to C where n(C) = 2n(A). How many different constant functions can be defined from B to C?

9. f, h and g are functions defined on R.

If h(x) = f(x) + g(3x - 5) is a linear function where g(x) is an identity function, evaluate h(-2) where f(-3) = 4 and f(2) = -6.

- 10. As a marketing coordinator, you are analyzing the impact of advertising on product sales. You have observed that starting from an initial sales amount (without any advertising), each additional 1,000 TRY spent on advertising leads to an increase of 15 units in product sales. If you know that without any advertising, the sales are 100 units, formulate the linear function that describes this relationship.
 - a) Define the linear function f: A → S where A is the amount spent on advertising (in thousand TRY) S is the total units sold. Use the given initial sales and the rate of increase in sales with advertising expenditure.
 - b) Calculate the expected sales if 17000 TRY is spent on advertising.

Part 3:

1. Determine if the following relations represents a function or not. Justify your answer by giving reasons.

d) $f = \{(1,3), (2,1), (3,5), (4,2), (3,1), (5,1)\}$ defined on set $A = \{1,2,3,4,5\}$

- e) $y^3 2x = 0$ where $x, y \in R$
- 2. Find the largest possible domain for the function $f(x) = \frac{\sqrt{3-x}}{\sqrt[4]{x-5}} + \frac{\sqrt[3]{x+3}}{x^2+1}$
- 3. f, g and h are functions defined on R. g(x) is a constant function and f(x) is a linear function where f(3) = 2 and f(-1) = -10If $h(x) = \frac{f(x)}{g(2x-5)}$ and h(9) = 4 then find g(2023).
- 4. As a digital content manager, you are exploring the relationship between the number of blog posts published on your company's website and the increase in web traffic. You've found that with no new blog posts, the website attracts 500 visitors per week. Your analysis shows that for each additional 5 blog post published per week, there is an increase of 100 visitors.
- a) Define the linear function f:B→V where B is the number of blog posts published per week and V is the total number of website visitors per week.
- b) Calculate the expected number of website visitors per week if 12 new blog posts are published.

Grade	10
Session	4
Unit	Composite and Inverse Functions
Session topic	Revision
No of students (av.)	25
Textbooks	The Mathematics 10, The Math Book 10

- 1. Let $f(x) = \frac{1}{x^2 1}$ and $g(x) = \sqrt{x + 1}$ are given. Find the domain of f(g(x)).
- 2. A city's public transportation system includes a bus service and a subway. The number of people using the bus service on any given day can be modelled by the function B(d) = 100d 500, where d is the day of the month. The expected number of people using the subway depends on the expected number of bus users and can be modelled by the function S(p) = 0.75p + 200, where p is the number of expected bus users. The city transportation department wants to create a composite function T(d) to directly relate the day of the month to the expected number of subway users.
 - a) Determine the explicit form of the composite function T(d).
 - b) Calculate the day of the month if the expected number of subway users is 950.
- 3. For the two functions f and g, composition of these functions is equal to their product $((f \circ g)(x) = f(x) \cdot g(x))$ and f(x) = 2x 5 are given. Find the value of g(3).
- 4. $f^{-1}(x) = x^3$ and $g(x) = \frac{2x-1}{x+3}$ are two functions defined on their largest domain. Find $(f \circ g)^{-1}(x)$
- 5. f(x) is a linear function which is self-inverse (the inverse of the function is itself). If g(x) is the identity function and f(3) g(2) = 13, find f(x).

Part 3:

- 1. Let $m(x) = \sqrt{5-x}$ and $n(x) = \frac{2}{x-3}$ be given functions. Determine the domain of n(m(x)).
- 2. In a forest, the number of birds observed depends on the number of trees. If t represents the number of trees, the number of birds observed is given by $B(t) = t^2 + 4t$. Also, the amount of bird food needed each day depends on the number of birds. The bird food in kilograms is given by F(b) = 3b + 2, where b is the number of birds. The forest ranger wants to know the total amount of bird food needed each day based on the number of trees.
 - a) Write a formula G(t) that shows the total bird food needed based on the number of trees.
 - b) If there are 6 trees, how much bird food is needed?
- 3. $(f^{-1} \circ g)^{-1}(x) = \frac{2x-1}{x+3}$ and g(x) = x 2 are two functions defined on their largest domain. Find f(x).
- 4. Let p(x) is a linear function which is self-inverse (the inverse of the function is itself). If g(x) is the identity function and p(g(3)) = 7, find p(x).

Grade	11
Session	1
Unit	Analytical Study of Lines
Session topic	Writing Equation of Lines
No of students (av.)	25
Textbooks	The Mathematics 11, The Math Book 11

1) Find the equation of the line which passes through A(-2,3) and parallel to 2x - 3y + 5 = 0.

2) Write the equation of the line passing through the point C(2,3) and perpendicular to the line passing through the points D(2,1) and E(-1,3).

4) A plane flies along a straight line L_1 with equation y = 2x - 5. Determine the equation of the line L_2 which represents the trajectory of another plane flying at the same altitude that should not intersect L_1 and should pass through (3, -1).

4) *a* and *b* are real numbers.

3y = 2x + a

by = 3x - 12 are perpendicular lines and intersects at y-axis. Find a + b. (University enterance exam question)

Part 3:

1) Find the equation of the line which passes through A(1, -2) and perpendicular to -x + 2y = 4.

2) Find the equation of the line which passes through B(0,3) and parallel to the line passing through C(-1,2) and D(3,-4).

3) A straight connecting street segment is built perpendicular to an existing street with equation y = -2x + 3. Determine the equation of the line of the new street segment which passes through point B(-1,2).

4) On the cartesian coordinate system, line d is istersecting with the line 2x + y = 12 at the point A(4,4). If these two lines divides any circle with center A(4,4) into four pieces of equal area, then find the equation of line d. (University enterance exam question)

Grade	11
Session	2
Unit	Analytical Study of Lines
Session topic	Revision
No of students (av.)	25
Textbooks	The Mathematics 11, The Math Book 11

- 11. On the cartesian coordinate plane, line L is passing through A(-1, 2) and parallel to 2y 4x 5 = 0. A(a, 0) and B(0, b) are the x *intercept* and y *intercept* of the line L respectively. Find the sum of a and b.
- 12. Find the equation of a line which passes through the midpoint of A(3,5) and B(-1,3), and perpendicular to the line passing through A and B.
- 13. If the centroid of triangle ABC which has the vertices A(a-4, -a-5), B(-2a + 1, 2a 7) and C(4a 6, 2a 3) is on the 4th quadrant then find the value of *a* where a is an integer.
- 14. If the lines below intersect at the same point on the cartesian coordinate plane, find the value of m.
- Line 1 passes through (0,1) and has a slope m
- Line 2 passes through origin and has a slope 2m
- Line 3 passes through (1,0) and has a slope 3m

(University Entrance Exam)

15. Duru pinned her position on a map at (1, -1) and drew the path she wanted to reach as a straight line. She noticed that the line she drew passes through (-1,3) and (-5,6). Help Duru find the shortest distance from her position to the path by describing what she should do and finding the distance.

Part 3:

1) Let A(a, 0) and B(0, b) are the x – *intercept* and y – *intercept* of the line L, 2x - 3y - 12 = 0. Find the equation of the which passes through (a, b) and parallel to the line

3y - 6x + 8 = 0.

2) The midpoint of the A(a - 3, 2a + 4) and A(a + 5, -a - 1) lies in the second quadrant. If a is an integer, find on which quadrant where C(a - 3, 2a) is.

3) L is the line which is passing through origin perpendicular to line passing through A(1, -1) and B(7, -3). If the lines L, y = mx + 3 and y + 2mx + 9 = 0 have only one point in common, then find m.

4) Ali pinned his position on a map at the centroid of the triangle formed by his school S(10, -8), his home H(-2,2) and his favorite coffee place C(-2, -3). One of his friends, Nil pinned her own place on the straight line passing through the school and the coffee place and at the closest point to Ali. Find the distance between Ali and Nil.

Grade	11
Session	3
Unit	Applications of Functions
Session topic	Revision
No of students (av.)	25
Textbooks	The Mathematics 11, The Math Book 11

1) Consider the quadratic function $f(x) = -2x^2 + 8x + 3$, which models the height (in meters) of a ball thrown upwards, with x representing the time in seconds after the ball has been thrown.

Calculate the average rate of change of the ball's height over the interval from 2 seconds to 4 seconds.

2) Consider a parabola defined by the equation $y = ax^2 + bx + c$, where a, b and c are real numbers. This parabola intersects with the line y = 6 at exactly one point. If the parabola intersects x-axis at

x = -1 and x = 5, then determine the signs (positive, negative, or zero) of the coefficients *a*, *b* and *c*.

3) Consider the function $F(S) = 0.005S^2 - 0.6S + 25$, where F(S) represents a vehicle's fuel consumption in litres per 100 kilometres and S is the speed of the vehicle in kilometres per hour. For speeds ranging from 50 to 100 km/h, calculate the minimum and maximum fuel consumption value.

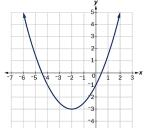
4) The line y = mx - 4 is tangent to the parabola $y = x^2 - x$. Find the possible value(s) of m.

5) Determine the area of triangle TAB formed by a quadratic function $f(x) = ax^2 + bx + c$, The vertex of the parabola is denoted as point T. The x-intercepts of the parabola are at points A(-2,0) and B(8, 0), and the y-intercept is at (0, -16).

Part 3:

1) Examine the quadratic function $g(x) = -3x^2 + 10x + 5$, which represents the altitude (in meters) of a drone flying vertically, where x denotes the time in seconds after the drone's ascent

began. Determine the average rate of change in the drone's altitude during the time interval from 1 second to 4 seconds.

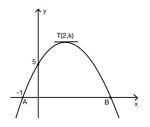


2) For the quadratic function $f(x) = ax^2 + bx + c$ whose graph is given below, determine the sign of *a*, *b*, *c* and Δ .

	Δ	а	b	С
Sign				

3) Consider the function $P(t) = 2t^2 - 8t + 10$ where P(t) represents the profit in dollars of a small bakery and t is the number of hours the bakery is open each day. Determine maximum and minimum profit that the bakery can expect when it is open for a duration ranging from 1 to 5 hours per day.

4) Determine the area of the triangle TAB formed by quadratic function $f(x) = ax^2 + bx + c$



Grade	11
Session	4
Unit	Transformation of Functions and Solution of second degree equation systems with two unknowns
Session topic	Revision
No of students (av.)	25
Textbooks	The Mathematics 11, The Math Book 11

1) If a function $f(x) = x^2 - 4x + 5$ is translated a units right and b units down, then

- $g(x) = x^2 6x + 4$ can be obtained. Find the value of $a \times b$.
- 2) Describe, in order, a sequence of transformations that maps the graph of y = f(x) onto the graph

y = -3f(x) + 2. 3) $\frac{7}{x+1} - y = 8$ x $-\frac{5}{y+1} = 6$ Find the value of x + y. 4)

$$\frac{x^{2} + y^{2} = 11}{\frac{x}{x + y} + \frac{y}{x - y} = \frac{11}{7}}$$

Find the possible y values that satisfied the system of the equations.

5) Elif is designing a rectangular playground. The length of the playground is y meters and the width is x meters. She plans to install a special rubber surface on the playground, which costs \$30 per m^2 . The diagonal of the playground is $\sqrt{500} m$. Elif had spent of \$6000 for the rubber surface. What are the dimensions of the playground?

Part 3:

1) A roller coaster's path can be modeled by the function $h(x) = x^2 - 8x + 20$ where h(x) represents the height of the coaster at a horizontal distance x meters horizontally from its starting position. To enhance the ride experience, the engineers plan to alter the route. They intend to shift the entire coaster path 2 meters to the left and 3 meters lower than its current position. Write the equation in the form $y = ax^2 + bx + c$ that will represent the new path of the roller coaster.

2) Describe, in order, a sequence of transformations that maps the graph of y = f(x) onto the graph

y = f(-2x+6).3) 4xy = y - x $\frac{3}{x} + \frac{2}{y} = 9$

Find the value of $\frac{x}{y}$.

4) A farmer is constructing a rectangular enclosure for her sheep. To strengthen the structure, she plans to add a diagonal support from one corner to the opposite corner. The farmer knows that the area of the enclosure must be exactly $12 m^2$ to provide enough space for her sheep. Additionally, she has calculated that the length of the diagonal should be equal to 5 m for safety reasons. Find the possible dimensions of the enclosure.